

CLASSIC 40M BENETTI

SPECIFICATION.





Built

1970 (refitted 2022), Benetti, Italy



Length

39.5m (129.6ft)



Beam

7.4m (24.3ft)



Draft

3m (9.8ft)



Gross tonnage



Cruising speed
11 knots



Maximum speed

13 knots



Range

3,600 nm



United Kingdom



Lying

West Mediterranean



Class

Bureau Veritas (BV)



Exterior designer

Benetti



Construction

Hull - Steel, Superstructure - Steel



Crew 7



•



Guests

8



Cabins

4 (2 × double, 2 × twin)



Propulsion

Twin screw diesel yacht

































OVERVIEW.

A handsome yacht with a first-class pedigree, CLASSIC 40M BENETTI is a 39.5m (129.5ft) tri-deck motor yacht constructed in steel with aluminium superstructure and delivered by the renowned Italian shipyard in 1970. Her long-standing owner has kept a tight maintenance schedule, ensuring that each winter the yacht is refitted and refurbished as needed.

Exterior design details include a graceful sheer line and bow profile, a classic canoe stern, full walkaround sidedecks on two levels and traditional varnished teak capping rails. Covered companionways on the main deck feature Benetti's signature sculpted mullions.

The sun deck has L-shaped sofa seating and a huge expanse of sunpads with partial shade from a fixed awning and exercise equipment forward either side of the funnel. There is another large sunpad forward on the bridge deck and steps down to cushioned seats overlooking the foredeck.

She has a spacious bridge deck aft with shaded open-air dining beneath the sun deck overhang and a sun lounge with a sofa, armchairs and a coffee table opposite two sun loungers. There's a sociable seating area aft that serves as a second open-air dining option with a U-shaped banquette, folding armchairs, a large high-gloss varnished table and a folding canvas bimini.

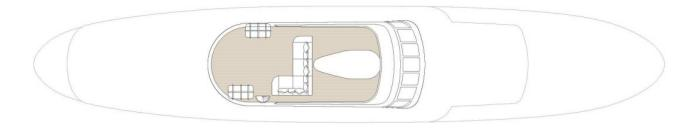
The main deck aft has four large rattan armchairs around a coffee table in ample shade. Inside, her interior decor is traditional, with finely crafted features. The main deck saloon has a large lounge area aft with L-shaped sofas and two armchairs and forward is the formal dining area with an eight-seat table. The sky lounge has a large sofa facing aft, looking through double doors opening onto the upper aft deck.

Welcoming up to eight guests in four cabins with seven crew, CLASSIC 40M BENETTI offers 267GT of internal volume. The guest accommodation is arranged across two decks. The owner's suite is forward on the main deck, has an office desk and a 10sqm (108sqft) walk-in wardrobe. The en suite has a bathtub as well as a shower. The other guest cabins are on the lower deck, comprising a full-beam VIP double forward and two twin cabins that each have extra pullman berths.

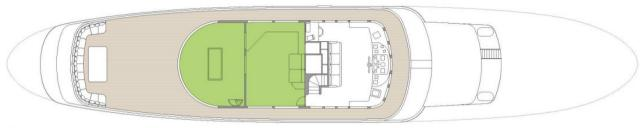
This twin-screw yacht is powered by twin 624hp Caterpillar diesel engines with low engine hours. Her top speed is 13.7kts and she cruises at 11.5kts with a maximum range of 3,600nm.

Key features

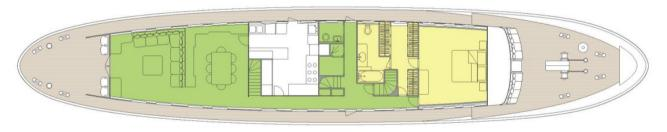
Steel hull and Aluminium superstructure
Classic yacht with canoe stern
Lovingly maintained and refitted
Cruising ready



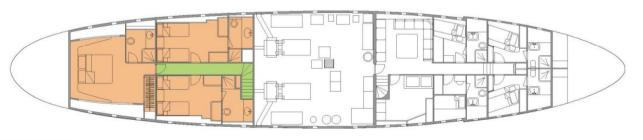
SUN DECK



BRIDGE DECK



MAIN DECK



BELOW DECK

GUEST AREAS MASTER SUITE GUEST CABINS

BURGESS

London

Monaco

New York

Miami

Singapore

Beverly Hills

Palma

Athens

Dubai

Phuket

Hong Kong

Tokyo

Sydney

Mumbai

Shanghai Rio de Janeiro

Aspen