

SPECIFICATION.





Length 32.2m (105.6ft)

Beam
7.1m (23.3ft)

Draft 2m (6.6ft)

Gross tonnage 199

Cruising speed
12 knots

Maximum speed 29 knots

Range 2,000 nm

Flag Australia

Lying
Australasia

Class RINA



Exterior designer
Francesco Paszkowski Design



Interior designer
Francesco Paszkowski Design



Construction
Hull - Composite, Superstructure - Composite,
Deck - Teak



Crew 5



Guests 10



Cabins
5 (3 × double, 2 × twin)




Engines 2 × 2,216hp MTU

View yacht on website























Flybridae dinina area

Flybridge wet bar

CHLOE I BURGESS Discover the difference. burgessyachts.com

CHLOE I BURGESS Discover the difference. burgessyachts.com

CHLOE I **BURGESS** Discover the difference. burgessyachts.com

CHLOE I

Aerial vie



OVERVIEW.

CHLOE I is a Sanlorenzo SL106 that was delivered by the Italian shipyard in 2014. This 32.2m (105.6ft) motor yacht was built to RINA classification with a composite hull and superstructure. Her sleek interior and exterior design is conceived by the talented Francesco Paszkowski Design.

The popular SL106 series features a timeless exterior that incorporates functionality and design. CHLOE I's spacious sun deck has a versatile layout allowing for relaxation and entertaining for all. Forward is a covered dining table serviced by a full wet bar, and aft there are sun loungers and a jacuzzi. The main deck aft provides an alternative al fresco dining option with steps leading down to the swim platform and tender garage.

Her bright and contemporary interior is finished with warm woodwork and light soft goods throughout. CHLOE I's open-plan layout showcases oversized windows and a fold-down balcony to port in the main saloon, bringing the outdoors in. This space consists of a lounging area aft and a dining table for eight forward.

CHLOE I's five-cabin layout features a stunning full-beam, forward-facing owner's suite with bathroom and walk-in wardrobe. This oasis is filled with an abundance of natural light coming from her 180-degree windows and an overhead skylight. The remaining guest cabins are on the lower deck and consist of two VIP cabins aft and two convertible cabins forward.

Powered by twin MTU 16V2000M93 engines, CHLOE I has a maximum speed of 28 knots and a cruising speed of 25 knots. Her 2,000nm range allows for broad cruising, while fin stabilisers bring comfort and stability to those enjoying the ride.

This turn-key yacht has been meticulously maintained and privately used by her original owner and is ready for new adventures!

Key features

Flexible five-cabin layout accommodating up to 10 guests

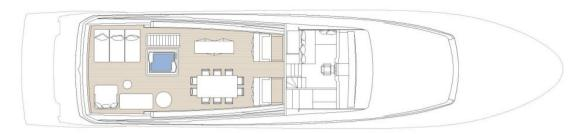
Full-beam, forward-facing owner's suite with 180-degree views

Spacious sun deck with al fresco dining, wet bar, sun lounging and jacuzzi

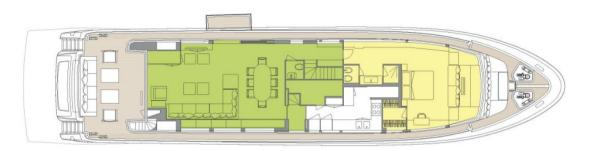
Meticulously maintained and privately used by her original owner

Fin stabilisers providing ultimate comfort and stability

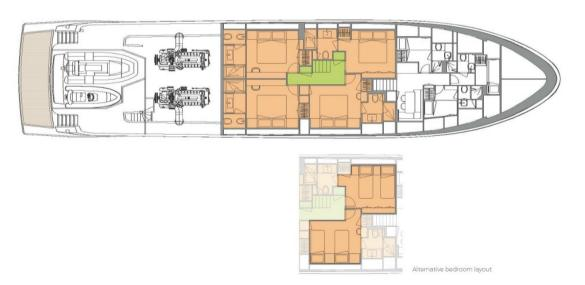
Deck plans



FLY DECK



MAIN DECK



LOWER DECK

GUEST AREAS MASTER SUITE GUEST CABINS JACUZZI

BURGESS

+44 20 7766 4300 +377 97 97 81 21

New York +1 212 223 0410

+65 9665 8990

Beverly Hills

Palma

+34 971 495 413 +30 210 967 1661

Dubai +971 4 425 5874

Phuket +66 7623 9739

Hong Kong +852 6496 2094

+81 46 738 8612

Sydney +61 499 945 557

Advertising of these vessel(s) in printed publications, on the internet or in any other medium is not permitted without prior written permission from Burgess. All particulars are given in good faith and are believed correct but they cannot be guaranteed.

Last updated: 01 March 2024