

ALEMIA

OVERVIEW.

Calling all speed demons! Forming part of Italcraft's 105 maxi open range, ALEMIA is a powerful, fast-paced, thrill-seeker's delight. Maxing out at a top speed of 41 knots, coupled with an impressive cruising speed of 30 knots, the sporty craft's lightweight black planing hull and silver superstructure are eye-catching material. You're sure to arrive in style and on time wherever you are in the world with ALEMIA.

ALEMIA's twin 2400 HP MTU common rail engines are paired with Arneson surface drives to provide a 400-mile range of high octane fun. When at anchor, take a dip in the sea from the comfort of the large stern platform. Kick back on the aft deck sun pads for a front row seat of the action. At midday, enjoy a lunchtime barbecue from the C-shaped dinette with an extendible table that seats up to 10 guests, then let rip on the assortment of water toys, including water scooters, inflatables and towables.

If the temperatures are soaring, seek solace in the shade of the deckhouse overhang, which electronically extends for ease, or embrace your inner sun worshipper and recline on the sun pads forward to feel the cool wind in your hair. Flexibility is key to ALEMIA's design, exemplified by the bow area's extendable table arrangement, ideal for an impromptu afternoon tea. With sporty sleek looks to match its head-turning performance, ALEMIA is a style junkie's dream.

A clean, crisp all-white interior provides a contemporary chic ambience. Spend your evening meals together sat around the glass-topped dining table in the main deck salon. It's ideal for intimate dinners seating up to 10 guests, though its position adjacent to a wide-screen television creates a lively entertainment space ideal for catching your favourite televised sports.


On the lower deck, a cosier vibe in the five guest cabins invites relaxation and repose. Drink in the day's activities with restful reflection in the master cabin, equipped with an ensuite and a blend of nautical-inspired details and modern comforts. Warm and welcoming, ALEMIA's flexible accommodation – including two single cabins that convert to twins – will have you planning adventures aboard for years to come for the whole family.


Key features

Flexible cabin configurations

A crew with local expertise

Exterior and interior dining areas







ALEMIA

SPECIFICATION.



32m (105ft)



2009 (refitted 2017), Italcraft, Italy



Beam

7.6m (24.9ft)



Draft

1.3m (4.3ft)



Gross tonnage

Cruising speed 30 knots



Maximum speed

41 knots



Fuel consumption at cruising speed

800 litres per hour



2 × 2,400hp MTU



Guests 10



No. of guest cabins



5 (2 × double, 2 × double/twin, 1 × twin)



Crew 5

View yacht on website







TENDERS & TOYS

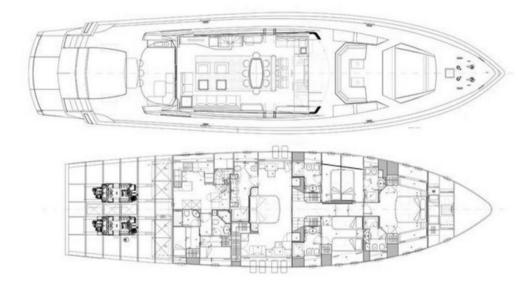












BURGESS

WORLD CLASS. WORLD WIDE

London

Monaco

New York

Miami

Singapore

Beverly Hills

Palma

Athens

Dubai

Phuket

Hong Kong

Tokyo

куо

Sydney

Mumbai

+34 971 495 413 +30 210 91

Shanghai Rio de Janeiro

Aspen

+1 970 710 2294

Advertising of these vessel(s) in printed publications, on the internet or in any other medium is not permitted without prior written permission from Burgess. All particulars are given in good faith and are believed correct but they cannot be guaranteed.

Last updated: 29 January 2025